# iCheckKids, SPOT, iScreen and Plusoptix performance in a high-risk, young pediatric eye practice

Robert W. Arnold, MD, FAAP
M. Diane Armitage, certified orthoptist
Alaska Blind Child Discovery

#### Disclosures


- ABCD has received discounted vision screen technology from several vendors and unrestricted grants from Walmart.
- Neither Dr. Arnold nor Miss Armitage has received direct compensation
- Dr. Arnold on board of Glacier Medical Software marketing ROP-Check
- iCheckkids not yet FDA approved

#### Historic Battle

 Can Pediatric Ophthalmologists do a better job of battling AMBLYOPIA before it is too late?

# Amblyopia still a GIANT problem

Acuity-detected (age 3-4)
average 20/32 best acuity
Late detected microstrabismus
and eccentric fixation
Many never screened



#### Anti-Instrument Goliath

Acuity-only proponents
(not which but WHEN)

Financial Disclosure advocates =
anti-industry development
Treat amblyopia Late
(Wait until acuity is lost)


Single Sensitive preSchool vs
AAP series of specific screens



# Who will battle Amblyopia Goliath?

# David Guyton

Advanced the merits of Dynamic Retinoscopy and Brückner Test



#### Amblyopia GOLIATH Fighters



**David** Coats



**David** Wallace



David Morrison



David Stager Sr



David Granet



**David** Hunter

# David Rogers

MTI > Welch Allyn Suresight with David Plager



#### David Silbert

With Noelle Matta, comparative validation by AAPOS guidelines of emerging photoscreen technology



#### Methods

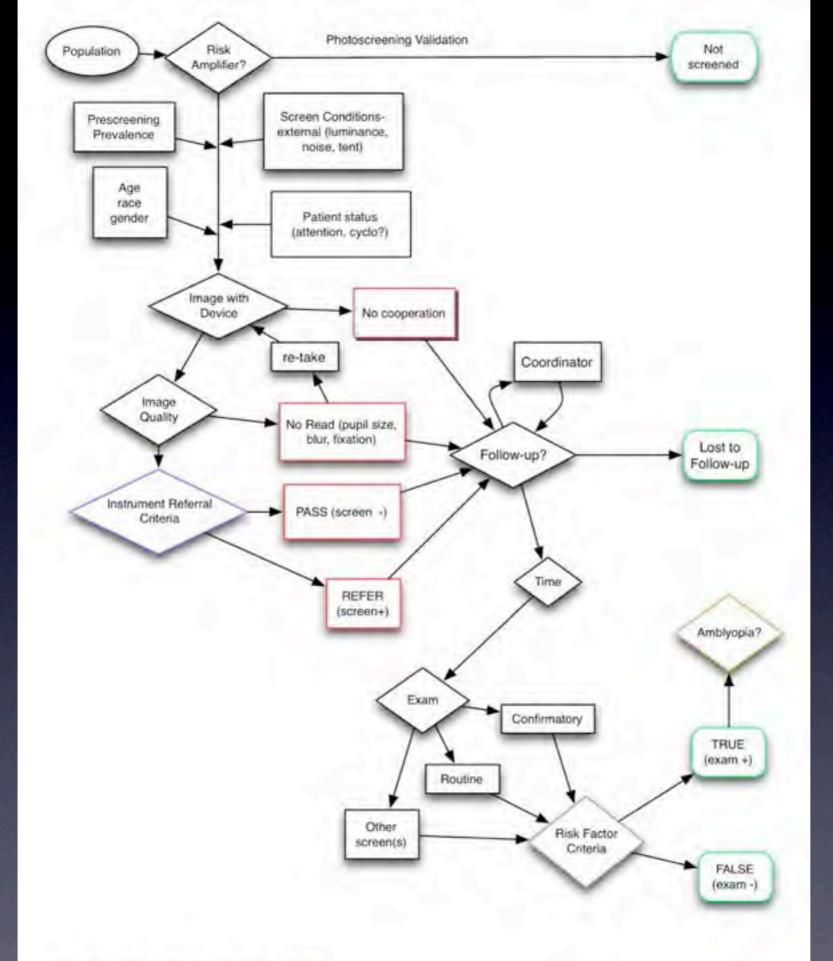
- HIPAA IRB compliant
- AAPOS 2003 Validation Guidelines
- Consecutive children in pediatric eye practice
- Did not exclude developmental delay

#### Photoscreeners

- PlusoptiX A-09
- Pediavision SPOT (version 1.0.3, software 1.1.51)
- iScreen 3000
- iCheckKids iPhone 4s



Photoscreeners



#### Validation Statistics

	Exam +	Exam -
Screen +	A	В
Screen -	C	D

```
sensitivity A/(A+C)
specificity D/(B+D)
PPV A/(A+B)
NPV D/(C+D)
```

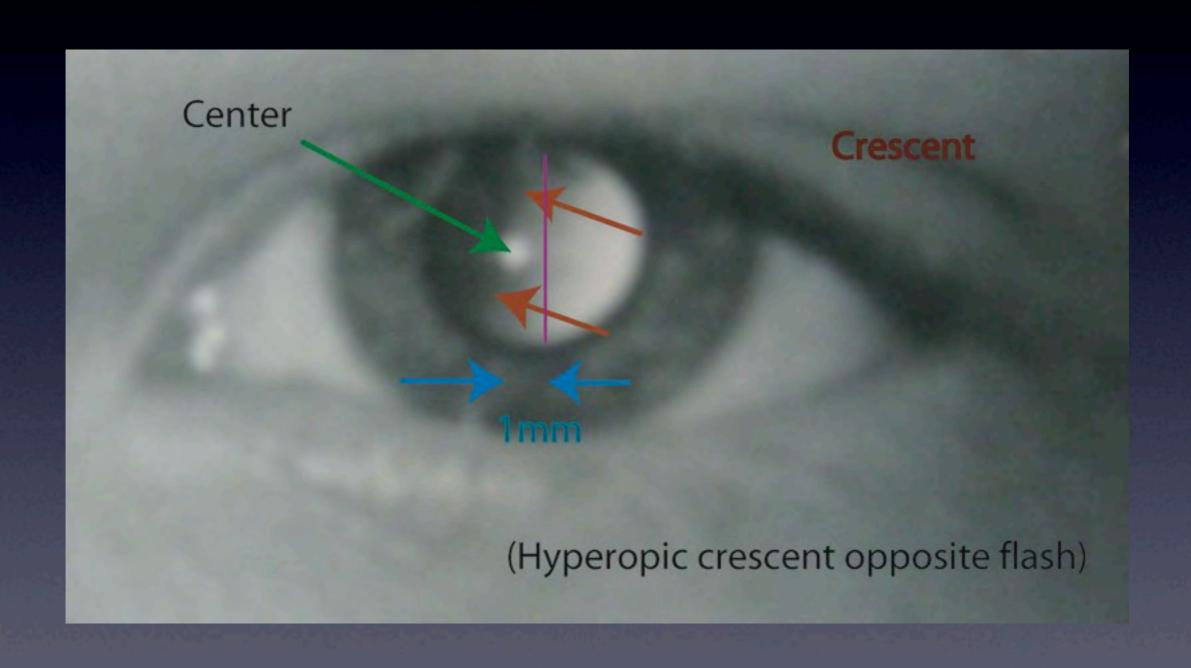
#### Validation Statistics

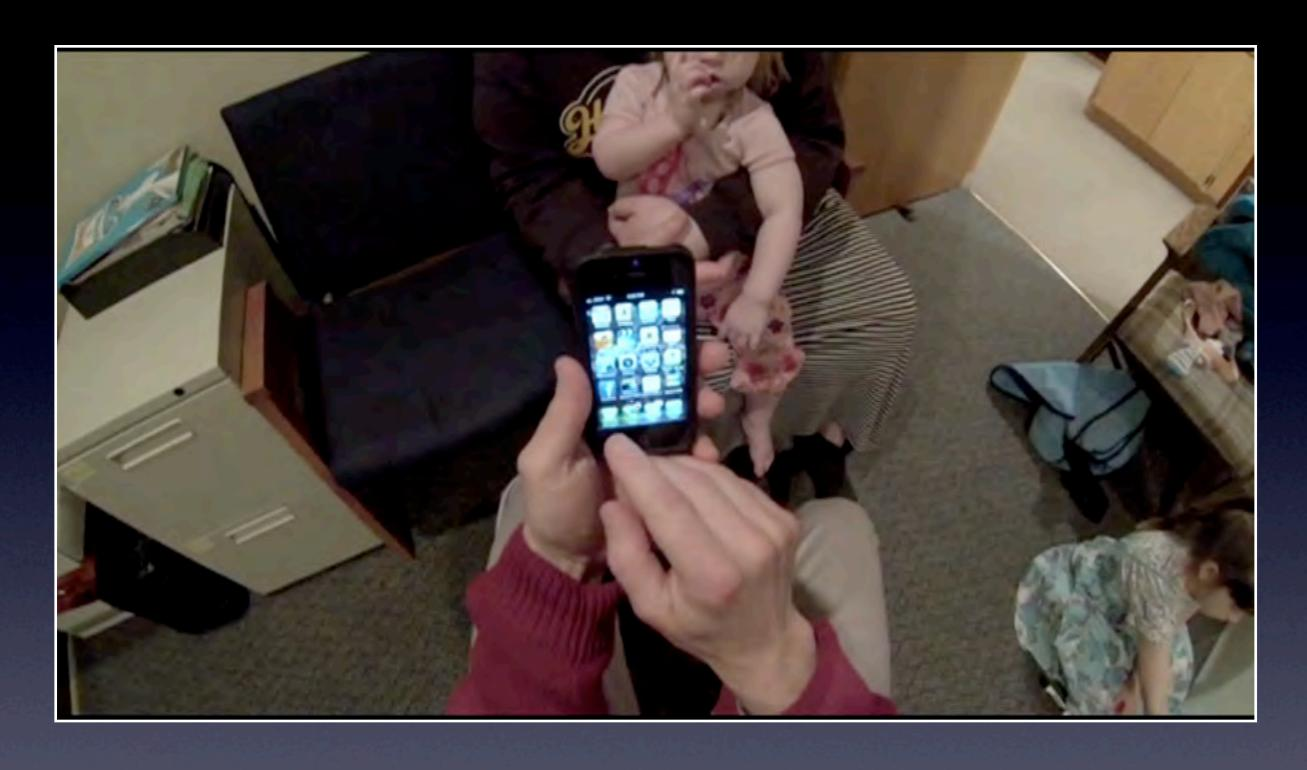
	Exam +	Exam -
Screen +	A	В
Screen -	C	D
Screen i	E	E

```
sensitivity A/(A+C)
specificity D/(B+D)
PPV A/(A+B)
NPV D/(C+D)
```

```
ABCD sensitivity A/(A+C+E+F)
ABCD specificity D/(B+D+E+F)
ir sensitivity (A+E)/(A+C+E)
ir specificity (D+F)/(B+D+F)
```

#### Delta-Center Crescent





iCheckKids on iPhone 4s

#### Results

- n=108
- Age: mean 47 months (9-146 months)
- Pre-screen Probability 56% (normal 21%)
- Autism/Delays 10%

#### Risk Factors

- Refraction:
  - average +0.5 + I cyl
  - spherical equivalent from -22 to +6
  - Anisometropia: n=10 over 2.0 diopters
- Strabismus: II, Nystagmus: I.

# "False negatives"

- Intermittent strabismus (10-30 PD): n=9
- small Imm cataract: SPOT-, Plusoptix-?,
   iScreen and iCheckKids-refer

2003 AAPOS		Plusoptix	SPOT	iScreen	iSc-DCC	iCheck
	Α	34	45	40	55	47
111	В	5	7.	5	6	4
	C	7	11	13	5	11
	D	37	41	36	42	43
	E	19	4	7	0	2
	F	6	0	7	0	1
Sensitivity		83%	80%	75%	92%	81%
Specificity		88%	85%	88%	88%	91%
PPV		87%	87%	89%	90%	92%
NPV	_	84%	79%	73%	89%	80%
ABCD Sensitiv	ity	52%	75%	60%	92%	77%
ABCD Specific	ity	55%	79%	65%	88%	86%
irSens		88%	82%	78%	92%	82%
irSpec		77%	85%	75%	88%	90%

sensitivity =A/(A+C) specificity =D/(B+D) positive predictive value =PPV=A/(A+B) negative predictive value =NPV=(D/C+D) prescreen probability=(A+C)/(A+B+C+D) false positive= B/(A+B)

	Exam +	Exam -
Sc+	Α	В
Sc -	С	D
Sci	E	F

ABCD	specificity	/=D/(B-	+D+E+F)
------	-------------	---------	---------

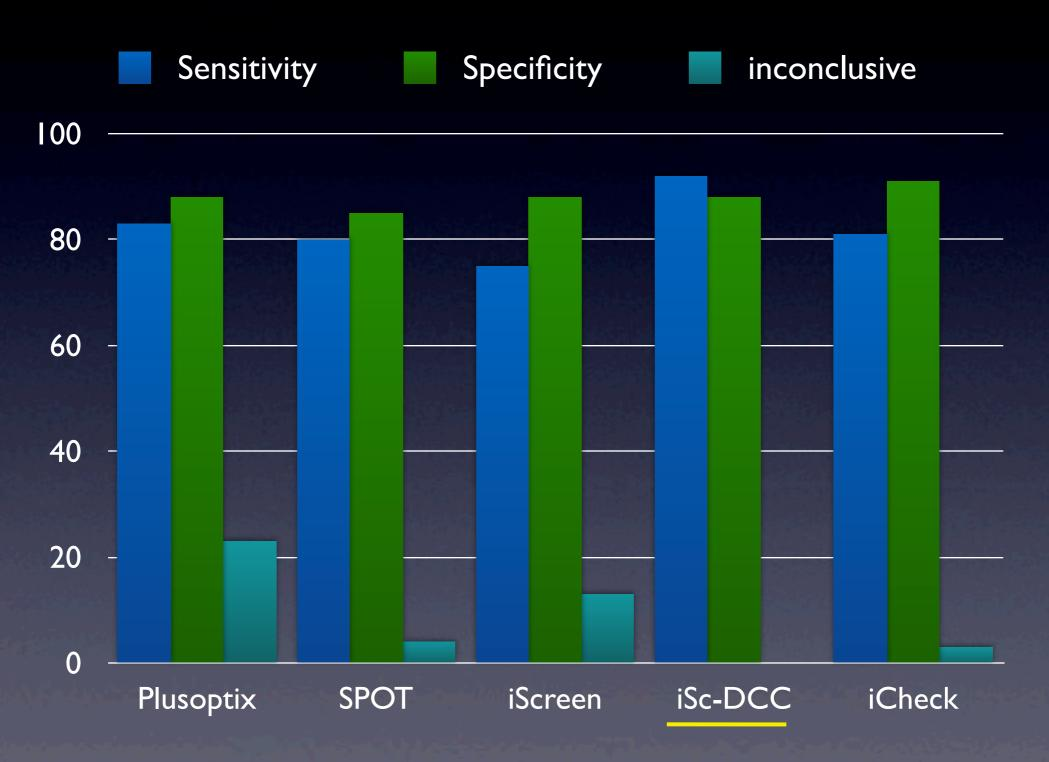
False negative= C/(C+D)

irSens = (A+E)/(A+C+E)

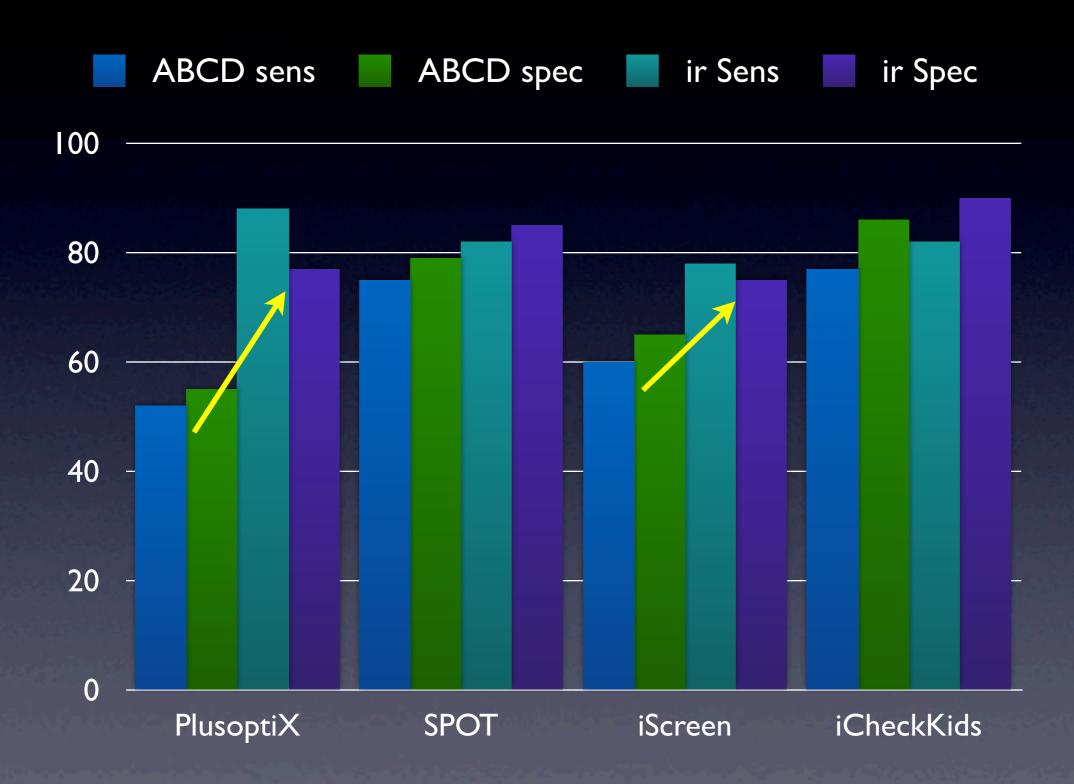
ABCD sensitivity=A/(A+C+E+F)

irSpec = D/(B+D+F)

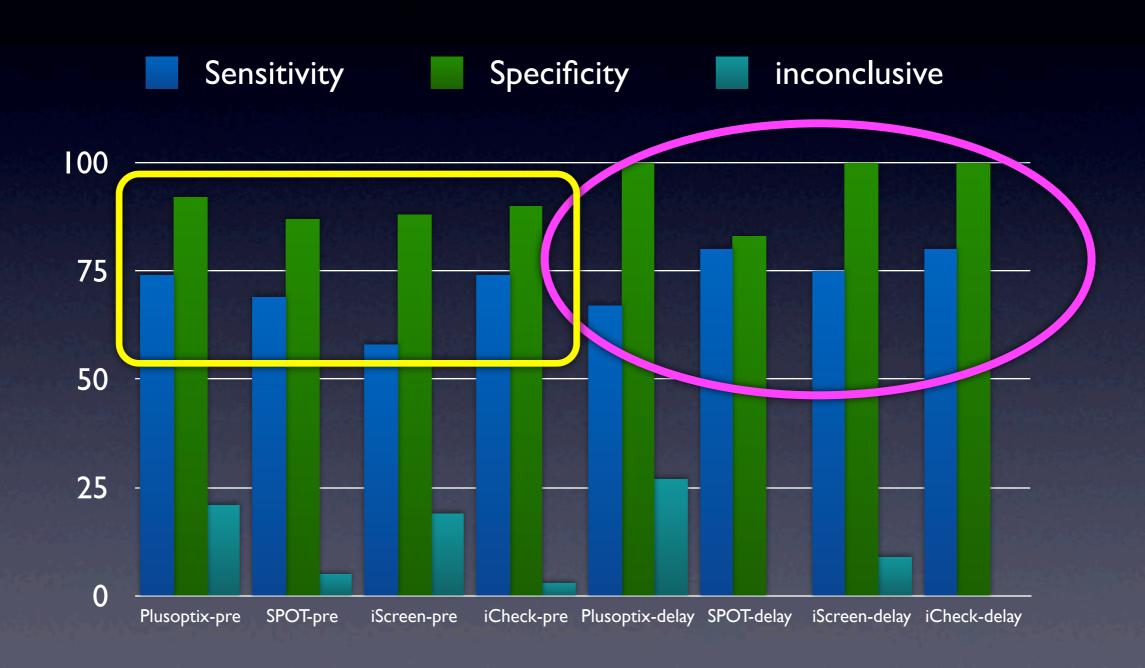
#### Photoscreen Validation



#### Inconclusives



### preSchool and Delays



#### Discussion

- All 4 photoscreeners effective
- iScreen particularly useful in children with difficult fixation and attention
- iCheckKids yielded useful photoscreen images
- Inconclusive images best considered as "referrals"
- Similar to Matta / Silbert validation studies

#### Limitations

- High prescreening probability (56% vs 21%)
- Special Needs
- Some older (autistic)
- Same examiner and interpret (DCC)
- Initial experience with iCheckKids

### Summary

- New photoscreeners can hit their target, even in high-risk young and special- needs children
- Combined with CPT 99174 and new AAP photoscreen endorsement, effective weapons against the Amblyopia Goliath



## David Huang

Adapted iPhone technology to obtain valid photoscreen images.

Developing interpretation software.




# Davids vs

Goliath

Turning Point in the Photoscreener Battle:

Charitable Research Practical Reimbursed Pediatric Tool




# Goliath vs non-Davids

Howard Freedman still
using objective
technology that was
spurred by his
development of the MTI
photoscreener



#### Goliath vs non-Davids

Jack Bellows founded iScreen and invested to obtain CPT 99174.



#### Goliath vs non-Davids

Sean Donahue:
Vanderbilt Ophthalmic Image
Center, MTI and many
photoscreeners, AAPOS
Uniform Guidelines

